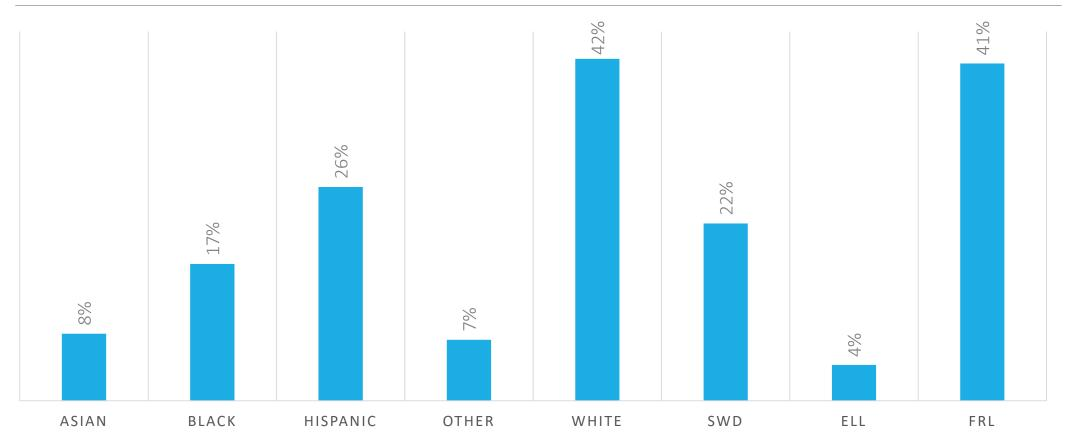
District 3

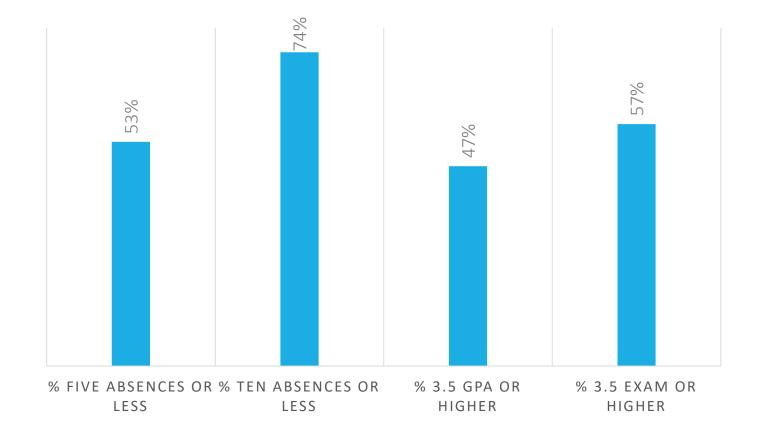
SCREENED ADMISSIONS DATA

Demographics of District 3 Residents, Fall 2019 MS Admissions

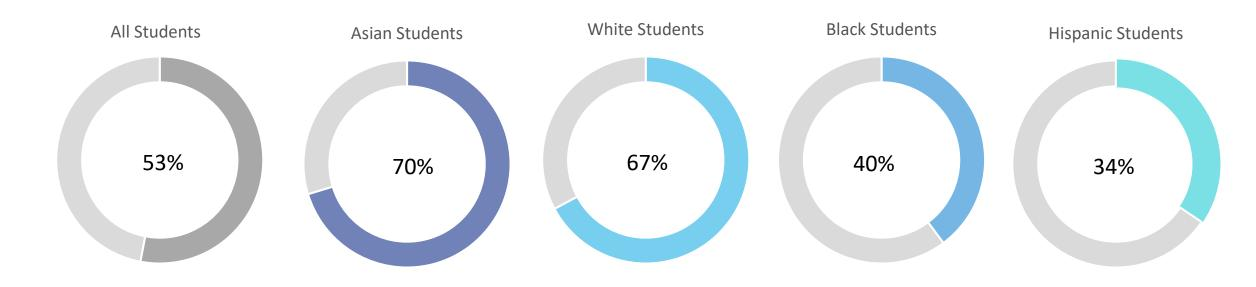


Note: Includes all 5th graders residing in District 3 who participated in Fall 2019 MS Admissions

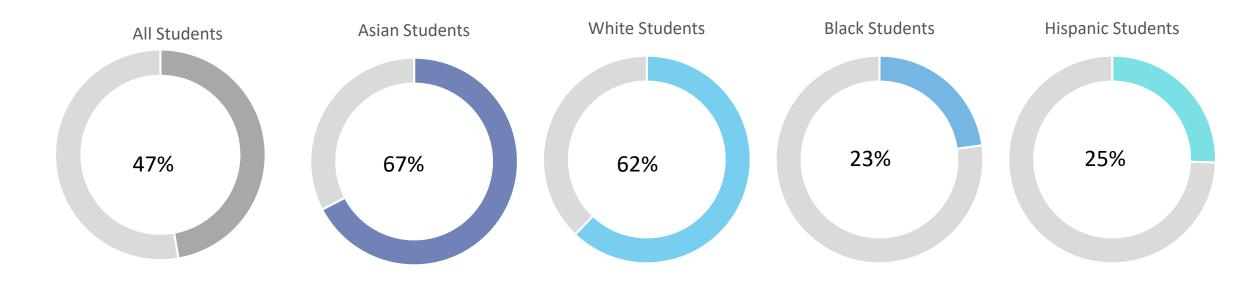
Academic Characteristics of D3 Residents



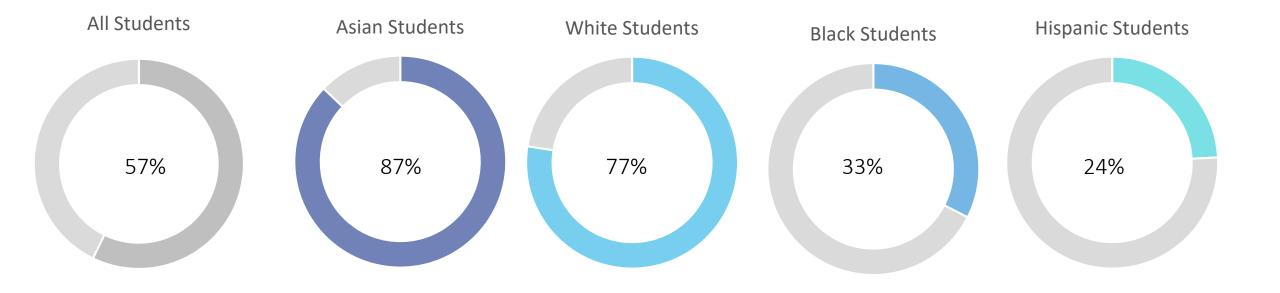
District 3 students with 5 absences or less



District 3 students with a 3.5 GPA or higher



District 3 students with a 3.5 Combined ELA/Math State Test Scores



Fall 2019 Offer Demographics, by School

		Total			%		%				Avg	Avg	Avg	Avg
School	School Name	Students	% Asian	% Black	Hispanic	% Other	White	% SWD	% ELL	% FRL	GPA	-	-	Latenesses
03M054	J.H.S. 054 Booker T. Washington	348	12%	11%	18%	8%	51%	18%	3%	31%	3.45	3.41	6.61	7.14
03M076	P.S. 076 A. Philip Randolph	51	4%	82%	14%	0%	0%	25%	8%	96%	2.18	1.52	17.66	33.62
03M149	P.S. 149 Sojourner Truth	38	0%	66%	29%	3%	3%	32%	13%	92%	2.51	1.81	15.89	19.74
03M180	P.S. 180 Hugo Newman	45	2%	56%	22%	18%	2%	24%	7%	78%	2.60	2.02	9.63	18.18
03M191	The Riverside School for Makers and Artists	67	6%	30%	52%	1%	10%	24%	3%	73%	3.15	2.39	11.26	14.42
03M243	Center School	60	3%	10%	17%	15%	55%	15%	0%	10%	3.92	3.53	6.27	4.05
03M245	M.S. M245 The Computer School	142	4%	13%	25%	6%	52%	20%	1%	33%	3.30	3.21	5.42	6.30
03M247	M.S. M247 Dual Language Middle School	68	1%	4%	88%	1%	4%	26%	32%	82%	2.62	2.27	8.91	18.90
03M250	M.S. 250 West Side Collaborative	53	6%	28%	45%	6%	15%	26%	4%	68%	2.74	2.43	13.65	13.94
03M256	Lafayette Academy	70	3%	29%	27%	14%	27%	20%	7%	50%	2.98	2.60	8.50	14.56
03M258	Community Action School - MS 258	97	3%	28%	49%	4%	15%	26%	7%	70%	2.64	2.38	12.24	13.83
03M291	West End Secondary School	103	5%	13%	15%	9%	59%	22%	3%	27%	3.45	3.16	4.89	4.16
03M333	P.S. 333 Manhattan School for Children	74	1%	8%	27%	3%	61%	26%	4%	27%	3.08	2.78	8.45	7.32
03M334	The Anderson School	64	33%	3%	5%	8%	52%	16%	0%	17%	3.69	3.84	3.39	4.37
03M415	Wadleigh Secondary	59	2%	51%	42%	2%	3%	27%	5%	88%	2.49	1.91	14.39	24.49
03M421	West Prep Academy	57	0%	37%	30%	4%	30%	28%	7%	68%	2.64	2.47	10.35	12.56
03M859	Special Music School	15	13%	7%	13%	13%	53%	20%	0%	7%	3.56	3.89	7.87	21.27
	Frederick Douglass Academy II Secondary													
03M860	School	39				8%								12.85
03M862	Mott Hall II	155	7%	15%	37%	5%	35%	25%	6%	49%	3.09	2.88	7.58	8.50